**co-balt:** prior to the 19th Century, this metal was commonly turned into a rich blue pigment, commonly used to produce jewellery, glass and paints.

The Cobalt is an entertainer's design with clean lines and an easy flow from the front door to the back. Specifically designed for side-sloping blocks, the bedrooms have been separated from living areas to maximise privacy, providing flexible options for multigenerational living.

### **PERFECT FOR**



**Sidewards sloping block** 



Knock-down, Rebuild



**Big families** 



**Entertainers** 



**Growing families** 



**Home office option** 



**Scullery included** 



## Facades









### Other compatible facades

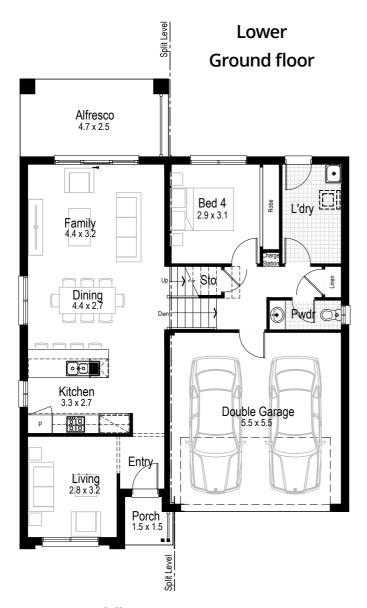
Aspen Deluxe Metro
Banksia Elite Mondo
Centro Infinity Regal
Contemporary Marina



**--**

2.5

2





**Ground floor** 

First floor



Ground floor living area 90.13 m<sup>2</sup>



First floor living area 65.17 m<sup>2</sup>



Garage 33.17 m<sup>2</sup>



**Alfresco** 11.90 m<sup>2</sup>



**Porch** 2.26 m<sup>2</sup>



**Overall width** 10.55 m



Overall length 15.09 m

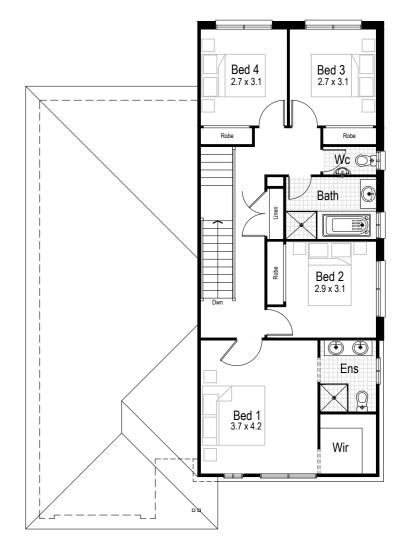


**Total area** 202.63 m<sup>2</sup>









**Ground floor** 

First floor



**Ground floor** living area 104.38 m<sup>2</sup>



First floor living area 86.35 m<sup>2</sup>



Garage 33.89 m<sup>2</sup>



Alfresco 15.01 m<sup>2</sup>



Porch 2.40 m<sup>2</sup>



Overall width 11.03 m



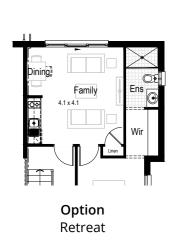
Overall length 15.95 m



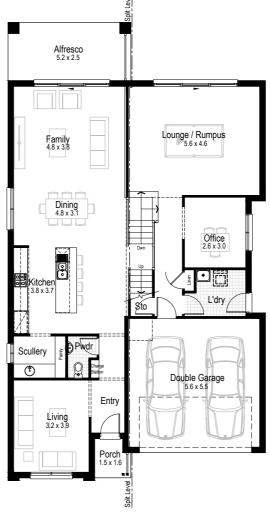
**Total area** 242.03 m<sup>2</sup>

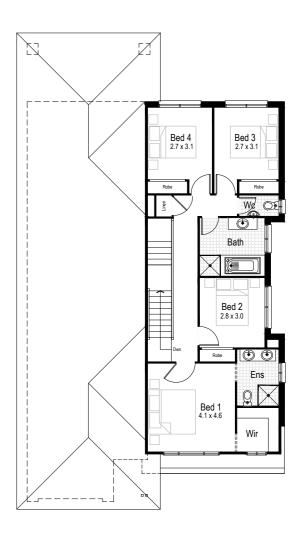


2.5









Ground floor

Lower **Ground floor** 

First floor



**Ground floor** living area 142.39 m<sup>2</sup>



First floor living area 86.99 m<sup>2</sup>



Garage 34.04 m<sup>2</sup>



Alfresco 13.16 m<sup>2</sup>



Porch 2.40 m<sup>2</sup>



Overall width 11.03 m



**Overall length** 19.65 m

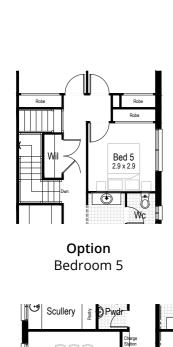


Total area 278.98 m<sup>2</sup>

4

3.5

2



Option

Formal Dining







Ground floor living area 183.98 m<sup>2</sup>



First floor living area 91.64 m<sup>2</sup>



Garage 35.27 m<sup>2</sup>



Alfresco 19.31 m<sup>2</sup>



**Porch** 2.40 m<sup>2</sup>



Overall width 11.99 m



First floor

Overall length 20.75 m



Total area 332.60 m<sup>2</sup>



SELECT AN INCLUSIONS PACKAGE TO SUIT YOUR STYLE AND BUDGET



### WE CALL THEM NECESSITIES. NOT UPGRADES

When our team created our range of inclusions packages, we decided to select items that you will need at every stage of your life. That's why our standard inclusions packages include:



**Air Conditioning** 



**Automatic Garage Door** 



Tiled Outdoor Alfresco



Site Costs for Standard Lot\*



Carpet and Tiles Throughout



Westinghouse Stainless Steel Appliances



**Built-in Robes with Mirrored Sliding Doors** 



**PLUS SO MUCH MORE** 



Pick up a brochure or visit hudsonhomes.com.au



#### hudsonhomes.com.au

1300 246 700

Let's be friends







