la-ven-der: an ornamental and fragrant flowering plant of a pale purple tint that is often used in perfumery and medicine.

The Lavender offers a unique range of dual living home designs that provides an additional choice. So whether you are an investor looking at maximising rental returns, a family that needs a little extra space next door or an owner occupier who lives in one and wants to generate an additional income from the other, dual living offers increased choice and flexibility.

DUAL LIVING FEATURES



Single Storey



Double Storey



Can suit corner block



Front access



← Side access



Rear access



Alfresco



∠ Walk-in-robe



Formal living room



Rumpus area



Study nook



Additional storage



Facades











Other compatible facades

Allure - 30 and 31 only Ascot – 30 only Ashton – 30 and 31 only Aspen - 22, 25, 26, 29 and 30 only Avoca

Banksia

Banksia Breeze – 22, 25, 26, 29 and 30 only Centro – 30 only Chateaux – 25, 29, 30 and 31 only

Coastal Como – 30 only

Delta - 30 only Deluxe - 30 only ★ Elite Executive Flair – 30 only Grande - 30 only ★ Hamptons – 30 only Harmony Havana – 29 only ★ Hillsdale

Imperial – 29 only ★ Majestic - 22, 25, 26 and 29 only Merlot - 29 only ★ Metro - 30 and 31 only ★ Monash – 31 only Mondo – 30 and 31 only Newport – 29 only ★ Novare – 30 and 31 only Nuvo – 29, 30 and 31 only ★ Oxford – 30 and 31 only

Pavilion

Regal – 29, 30 and 31 only ★ Riviera Royale – 30 only ★

Saville - 30 only ★ Savoy Serenity

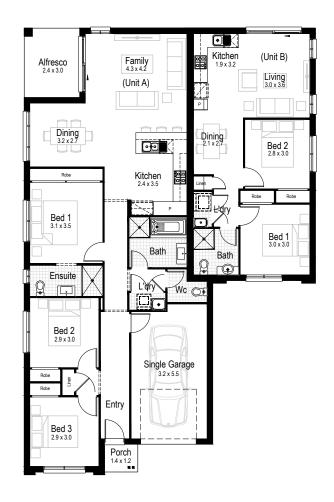
Soho – 30 only Sovereign – 22, 25 and 29 only Statesman – 22, 25, 29, 30 and 31

only Tempo – 30 only Vibe - 29 only ★ Vienna 29 only ★ Visage – 29 only ★ Vogue – 29, 30 and 31 only ★ Windsor – 31 only

= 3

Lavender 22

Unit A Unit B _____2 **a** 0 2



















Living area Unit A 112.28 m² Unit B 59.09 m²

Garage 20.90 m²

7.20 m²

Alfresco

Porch 1.73 m² Total area 142.11 m² 59.09 m²

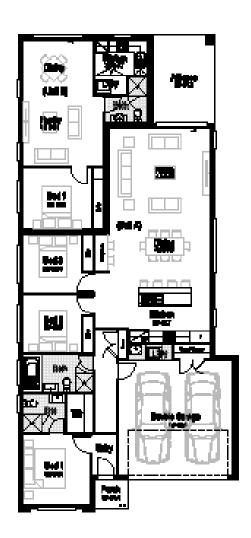
Overall width 12.59 m

Overall length 19.31 m

Total area 201.20 m²

Unit B Unit A

____2 **1** 3 **a** 0 **!≔** 1





















Living area Unit A 116.39 m² Unit B 50.54 m²

Garage

36.64m²

Alfresco 12.85 m²

Porch 2.30 m²

Total area 168.18 m² 50.54 m²

Overall width 10.59 m

Overall length 23.06 m

Total area 218.72 m²

Unit A Unit B _____2 **1** 3 **a** 0 2























Living area Unit A 134.35 m² 54.73 m² Unit B

Garage 34.04 m²

Alfresco 11.16 m²

Porch 2.08 m²

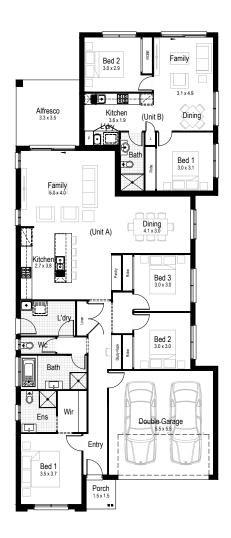
Total area 181.63 m² 54.73 m² Overall width 12.59 m

Overall length 22.31 m

Total area 236.36 m²

Unit A Unit B

_____2 **|---|** 3 **2 a** 0 2





















Living area Unit A 134.14 m² Unit B 57.46 m²

Garage 33.46 m²

Alfresco 11.76 m²

Porch 2.43 m²

Total area

183.79 m² 57.46 m²

Overall width 10.67 m

Overall length 25.31 m

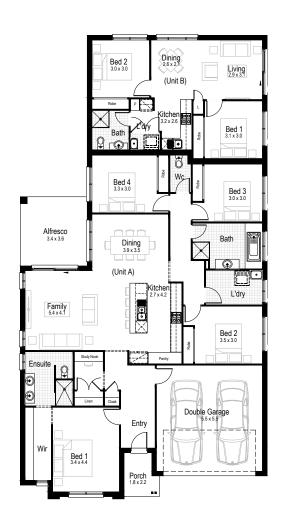
Total area 241.25 m²

4

Lavender 29

Unit A Unit B _____2

1 2















a 0





Living area Unit A 163.38 m² Unit B 58.80 m²

Garage 33.35 m²

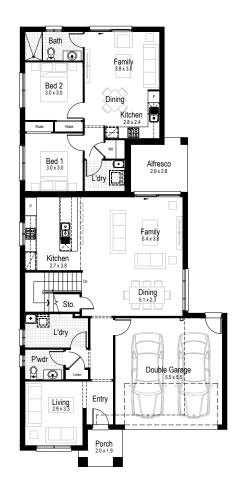
Alfresco 12.53 m²

Porch 3.73 m²

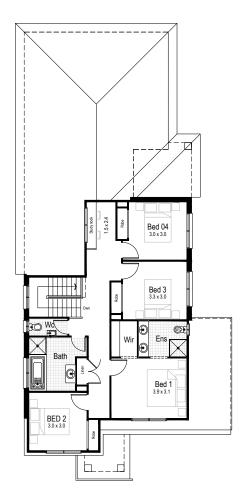
Total area 212.99 m² 58.80 m² Overall width 12.83 m

Overall length 24.11 m

Total area 271.79 m²



•= 4



Ground floor

First floor









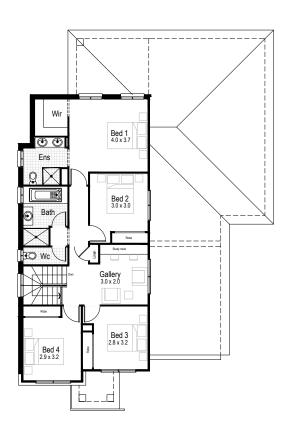




Total area 282.29 m²



!=| 4



Ground floor First floor





12.71 m



18.71 m



Total area 288.16 m²



SELECT AN INCLUSIONS PACKAGE TO SUIT YOUR STYLE AND BUDGET



WE CALL THEM NECESSITIES. **NOT UPGRADES**

When our team created our range of inclusions packages, we decided to select items that you will need at every stage of your life. That's why our standard inclusions packages include:



Air Conditioning



Automatic Garage Door



Tiled Outdoor Alfresco



Site Costs for Standard Lot*



Carpet and Tiles Throughout



Westinghouse Stainless Steel Appliances



Built-in Robes with Mirrored Sliding Doors



PLUS SO MUCH MORE



Pick up a brochure or visit hudsonhomes.com.au



hudsonhomes.com.au

1300 246 700

Let's be friends







